Action Plan 2023-24



Michael McCrory

CONTENTS

Introduction
Mid Ulster Area Profile
Statistics
Community Audit
Community Survey
Youth Survey
Agewell Survey
PCSP Strategic Plan 2022-25
Turning the Curve
Action Plan 55
Acronyms

Introduction

Background

Mid Ulster Policing and Community Safety Partnership (PCSP) is a statutory body established under the Justice Act Northern Ireland 2011.

The aim of the PCSP is to help make the Mid Ulster community safer by focusing on the policing and community safety issues that matter most. The Partnership is funded by the Department of Justice (DoJ) and the Northern Ireland Policing Board (NIPB) through the Joint Committee.

To help make our community safer Mid Ulster PCSP will:

- Consult and engage with the local community on the issues of concern in relation to policing and community safety. The Policing Committee has a responsibility to provide views to the relevant district commander and the Policing Board on policing matters.
- Identify and prioritise the particular issues of concern and prepare plans for how these can be tackled.
- Monitor a Policing Committee comprising the political and independent members will monitor the performance of the police and work to gain the co-operation of the public with the police in preventing crime.
- Deliver a reduction in crime and enhance community safety in their district, directly through their own actions, through the work of their delivery groups or through support for the work of others.

The PCSP consists of Councillors, Independent Members, bodies designated by the NI Assembly, and locally designated bodies. The PCSP will consult, develop and agree local action plans that will be delivered through partnership working and based on local needs.

The Policing Committee is formed from the Councillors and Independent members sitting on the PCSP. The purpose of the Policing Committee is to provide views on policing in their area, monitoring the performance of the Police against the local Policing Plan and ensure the Police deliver against local

priorities and take forward work to gain the co-operation of the public with the police in preventing crime and enhancing community safety within the district. This will complement the work of the wider PCSP that will take forward initiatives to improve community safety in the local area.

Strategic Plan

Mid Ulster PCSP was requested by the Joint Committee (Department of Justice and NI Policing Board) to develop a strategic assessment and action plan for 2022-25.

The Joint Committee has agreed three Strategic Priorities for PCSPs.

Strategic Priority 1 – To ensure effective delivery in response to local need, and improve the visibility and recognition of the work of the PCSP through effective consultation, communication and engagement

through:

- carrying out meaningful engagement in the district with the local community, relevant statutory partners / agencies, businesses and the community & voluntary sector in the development and implementation of PCSP Action Plans;
- ensuring ongoing two-way engagement in the district with the local community, relevant statutory partners / agencies, businesses and the community & voluntary sector to provide a problem-solving forum to identify effective solutions to local issues, ensuring sufficient flexibility to address issues as they emerge, and seeking relevant expertise from the designated organisations as appropriate;
- using a range of platforms, including multi-media, to communicate and promote the work of the PCSP; and
- increasing awareness of the work of the PCSP.

Strategic Priority 2 - To improve community safety by prioritising and addressing local community safety issues, tackling crime and anti-social behaviour

through

- utilising the partnership created by the statutory, elected and independent/ community membership of the PCSP to initiate and lead work to improve community safety and tackle ASB locally;
- working in partnership to develop outcome and locality focused interventions to address the most pressing crime types and behaviours impacting local community safety, as evidenced by local need, with appropriate targets and indicators so that impacts can be measured;
- drawing on best practice, promote early intervention and collaborating effectively to improve PCSP-supported projects and programmes that address the underlying causes of ASB, crime and the fear of crime in the community, including, where appropriate, a focus on changing behaviours;
- enhancing safety and feelings of safety, in particular for those who might be more vulnerable;
- engaging with partners in the district, to horizon scan in order to respond to and re-direct resources to respond to emerging local community safety issues;
- having cognisance of the Community Safety Framework in developing local plans, and providing a feedback loop to the Community Safety Board on local issues in order to inform community safety policy development – and vice versa; and
- providing comprehensive community input into decision making processes about tackling actual and perceived anti-social behaviour and giving feedback to the community on the effectiveness of interventions on meeting outcomes.

Strategic Priority 3 – To support confidence in policing, including through collaborative problem solving with communities

through

- ensuring local accountability through the Policing Committee's role in monitoring police performance;
- identifying priorities from the PCSP Plan for consideration in the development of the local Policing Plan which are consistent with the Northern Ireland Policing Plan;
- providing views to the District Commander through the Policing Committee and supporting the PSNI to engage with the community to identify and address local problems;
- delivering initiatives that link to identified local problems that impact confidence in policing;
- carrying out meaningful local events aimed at increasing PSNI engagement with local communities to build and strengthen public confidence in policing;
- delivering PCSP initiatives in the hardest to reach communities;
- providing a platform for the PCSP and PSNI to engage with young people, including on the themes of upholding the rule of law, and of ways of increasing confidence in policing; and
- building community confidence in the rule of law by helping mitigate the harm caused to people and communities by paramilitarism, criminality and organised crime consistent with wider Programme for Government objectives and through use of co-design principles, where appropriate.
- 1.1 The Strategic Priorities may however be reviewed at any time by Joint Committee to ensure that they are fit for purpose in relation to the effectiveness of PCSPs.
- 1.2 In addressing the three Strategic Priorities, PCSPs are required to take account of a number of developments, including:

(a) The Community Safety Framework

The purpose of the Community Safety Framework is to ensure effective connectivity between the community safety work of the responsible agencies and provide an operational roadmap on how to collectively deliver the safer community objectives set out in the PfG and Community Plans, whilst providing the mechanism to respond proactively and reactively to operational need.

The Framework can be viewed at:

https://www.justice-ni.gov.uk/community-safety-framework

(b) The Northern Ireland Policing Plan 2020-2025 and Annual Performance Plan 2020/2021

The Northern Ireland Policing Plan 2020-2025 and the Annual Performance Plan 2020/2021 were developed using the principles of Outcomes Based Accountability (OBA). They outline Outcomes, Indicators and Measures which clearly demonstrate improvement in police performance, in line with the draft Programme for Government (PfG).

The Policing Plan contains three outcomes for policing over the next five years:

- We have a safe community;
- We have confidence in policing; and
- We have engaged and supportive communities.

These outcomes are underpinned by 9 indicators, which will quantify the achievement of the outcome, and 11 measures which will be used to evaluate how well PSNI are performing in 2020/21. The indicators and measures are outlined in detail in the Annual Performance Plan for 2020/21.

The Northern Ireland Policing Plan and current Annual Performance Plan can be viewed at:

https://www.nipolicingboard.org.uk/sites/nipb/files/publications/policing-plan-2020-25-and-annual-performace-plan202122 0.pdf

(c) Criminal Justice Inspection NI report "Working together for Safer Communities: A review of Policing and Community Safety Partnerships in Northern Ireland".

In August 2019 the Criminal Justice Inspection Northern Ireland (CJINI) published its findings¹ for its most recent PCSP inspection.

The positive contribution made by Police and Community Safety
Partnerships (PCSPs) to improving community safety and engagement with
the police, has been highlighted in a new report.

However, the Deputy Chief Inspector said PCSPs had the capacity to develop further and CJI has made seven recommendations to enhance their profile, governance and operational arrangements.

(d) Public Satisfaction with PCSPs

The Northern Ireland Omnibus Survey was cancelled indefinitely from 2018. To gauge public satisfaction with PCSPs, consider conducting local PCSP

¹ http://www.cjini.org/getattachment/010eb06d-a1b7-46b9-85cd-50af58cb6f98/Policing-and-Community-Safety-Partnerships.aspx

Community Surveys or refer to the Northern Ireland Life and Times Survey at www.ark.ac.uk/nilt/

The Northern Ireland Safe Community Survey (NISCS), previously known as the Northern Ireland Crime Survey, may also be used. This is a representative, continuous, personal interview survey of the experiences and perceptions of crime of approximately 4,000 adults living in private households throughout Northern Ireland.

All the published findings for Perceptions of Crime can be accessed at:

Perceptions of Crime Publications | Department of Justice (justice-ni.gov.uk)

The **Northern Ireland Safe Community Survey** can be accessed from: http://nics.intranet.nigov.net/nics/news/experience-crime-findings-201920-northern-ireland-safe-community-survey

(e) Together: Building a United Community

The Northern Ireland Executive's Good Relations Strategy, Together: Building a United Community (T:BUC), which was launched by the First Minister and Deputy First Minister in May 2013, has four key priorities:

- Our Children and Young People;
- Our Shared Community;
- Our Safe Community; and
- Our Cultural Expression.

https://www.executiveoffice-ni.gov.uk/topics/good-relations-and-social-change/together-building-united-community-tbuc

(f) Tackling Paramilitary Activity, Criminality, and Organised Crime Programme

The Executive is currently implementing Phase two of the Tackling Paramilitary Activity, Criminality, and Organised Crime Programme. The Programme is aiming to build safer communities resilient to paramilitarism, criminality, and coercive control. This includes work to keep people safe from the harm caused by paramilitary groups and work to build resilience among individuals and communities.

Information about the Phase 2 can be accessed from:

https://www.justice-ni.gov.uk/articles/executive-programme-tacklingparamilitary-activity-and-organised-crime and View the Action Plan and interim review for phase one of the Programme

(g) Community Planning

The Criminal Justice Inspection NI report "PCSPs, A review of governance, delivery and outcomes" recommended that the Community Plan should be the focal point for delivery of the long-term aims of the PCSP and that the action plans of the PCSPs should feed into the Community Plan.

As part of the community planning process, each council area has provided an assurance that PCSPs will be considered as the key delivery mechanism for community safety actions within community plans.

Accordingly, actions within the PCSP action plans should align with community safety actions within the community plan.

Mid Ulster Area Profile

The estimated population of Mid Ulster Local Government District at 30 June 2020 was 148,953, of which 74,851 (50.3%) were male and 74,102 (49.7%) were female. This was made up of:

- 34,800 children aged 0-15 years;
- 45,952 people aged 16-39 years;
- 46,209 people aged 40-64 years; and
- 21,992 people 65 years and older.

Between 2010 and 2020 the population of Mid Ulster Local Government District increased by 11,732 people or 8.5%. The population of Mid Ulster LGD is projected to increase to 159,208 by mid 2030.

Employment Rate

In 2018, 16-64 (working age) employment rate in Mid Ulster Local Government District was 74.2%. The overall 16-64 employment rate for Northern Ireland was 70.0%.

Economic Activity

In 2018, it was estimated that 76.5% of those aged 16-64 living in Mid Ulster Local Government District were economically active (either employed or unemployed) and 23.5% were economically inactive (people who are neither in employment nor unemployed). This group includes, for example, all those who were looking after a home or retired, long term sick or disabled.

This compares with 72.8% economically active and 27.2% economically inactive for Northern Ireland.

Qualification Level

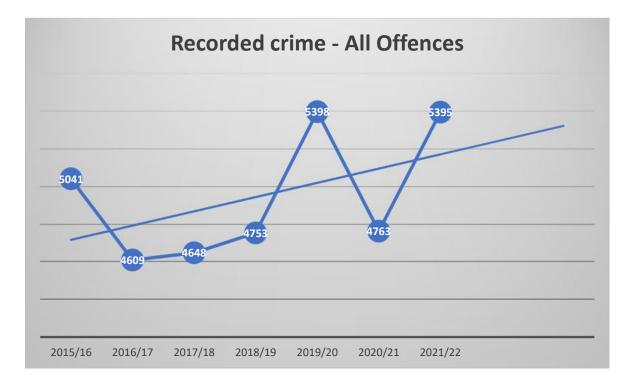
In 2018, of those persons aged 16-64 in Mid Ulster Local Government District, 33.9% were qualified to Degree level or above (NI Average: 34.9%), whilst 19.4% had 'no qualifications' (NI Average: 14.7%).

Statistics

Official PSNI recorded statistics were obtained from NISRA. These statistics are presented in graphs. Each graph has a line that outlines the overall trend and future forecast for each crime type/incident.

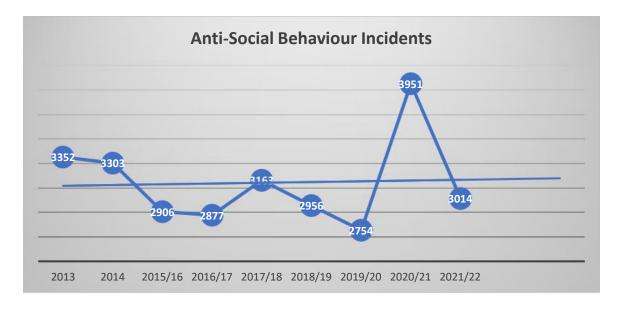
Recorded Crime

Since 2015/16 there was a lower level of recorded crime across the Mid Ulster district. In 2019/20 the figure has risen but subsequently fallen in 2020/21 and hen increased again in 2021/22. This has pushed up the trend forecast.



Anti-social Behaviour (ASB) Statistics

From 2015 incidents of ASB reduced across the Mid Ulster district. However the figures spiked in 2020/21, his was due to the inclusion of Covid offences. For 2021/22 the figures are reduced and the trend line is flat.



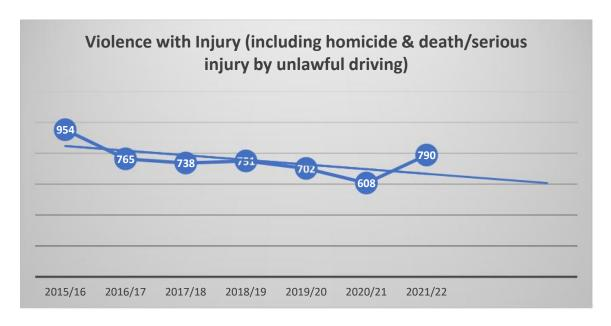
Youth Justice Agency

The statistics for the numbers of young people involved with the Youth Justice Services shows a steady level since 2015/16. The trend forecast is that figures will continue to remain steady.



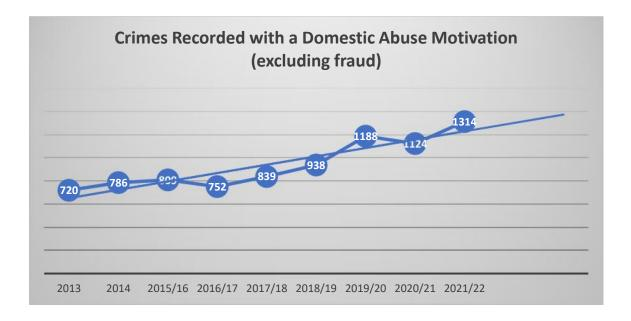
Violence with Injury

Overall, Violence with injury (including homicide) is reducing in the district. The trend forecast is that figures will continue to reduce.



Domestic Abuse

Since 2015/16 reported crimes with a Domestic Abuse motivation (excluding fraud) have increased in the district. The trend forecast is that figures will continue to increase.



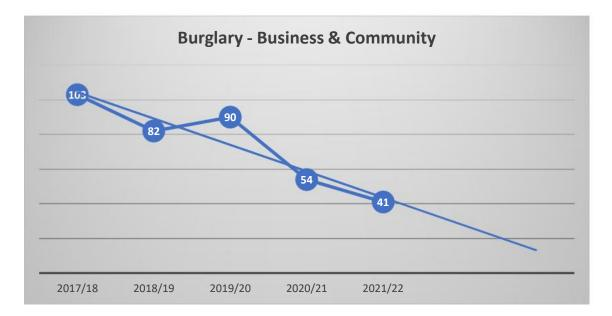
Sexual Offences

The trend for Sexual Offences is slightly increasing as offences have increased in 2021/22



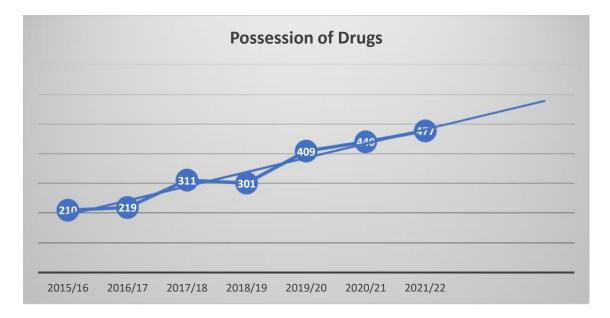
Domestic Burglary

Overall, Burglary for Business % Community has decreased in the district. The trend forecast is downward. Please note that the method of recording Burglaries changed in 2017/18.

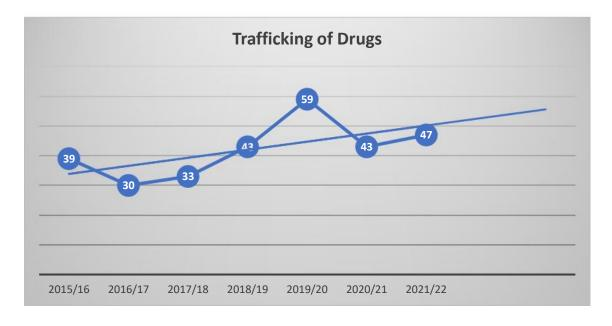


Drugs

Possession of Drugs has increased from 2015/16. The trend forecast is that figures will continue to increase.

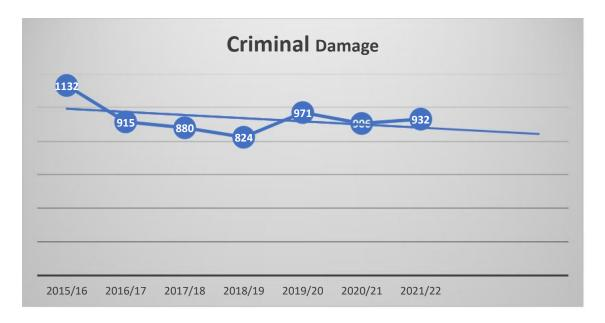


Trafficking of drugs has increased slightly in the Mid Ulster area since 2015/16. The trend forecast is upwards.



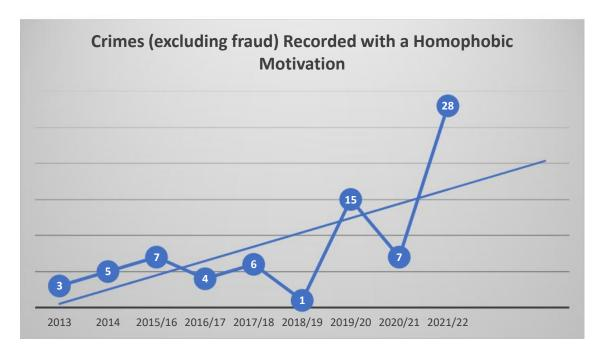
Criminal Damage

Criminal Damage has reduced since 2015/16 across the Mid Ulster area. The trend forecast is that figures will continue to reduce.



Hate Crime

Recorded Hate Crime with Homophobic motivation has increased in 2021/22. The trend forecast is up.



Recorded Hate Crime with a Sectarian motivation has increased in 2021/22. The trend forecast has increased slightly.

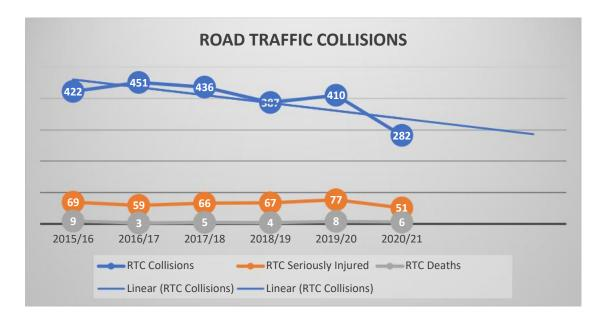


Recorded Hate Crime with a Racist motivation has varied from 2015/16. The current trend forecast is flat.



Road Traffic Collisions

Road traffic collisions has reduced slightly in previous years, with a slightly downward trend line.



Community Audit

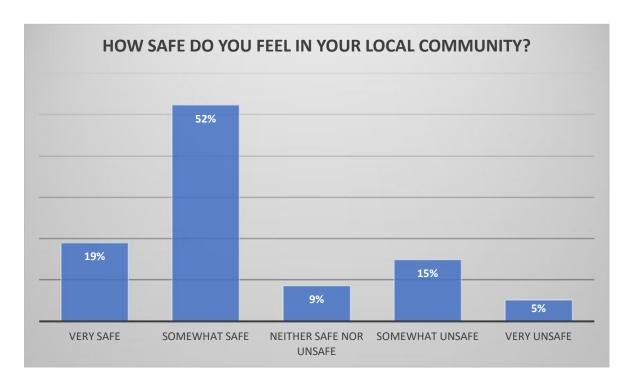
To assist PCSP members three specific community consultation surveys were undertaken in November and December 2021; a general community survey, youth survey, and an older persons survey.

Community Survey

This survey was promoted through social media utilising all PCSP members accounts and also the text alert system. 176 people responded to this survey.

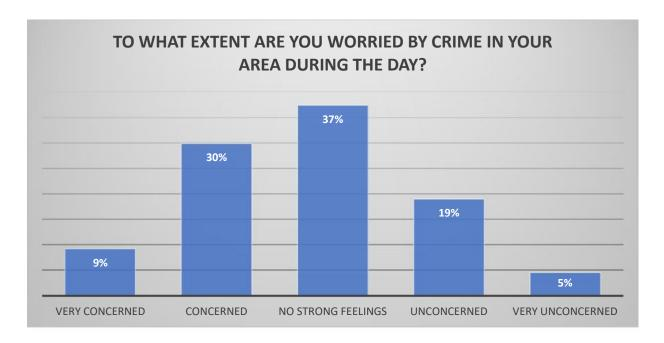
Safety

71% stated that they feel safe or very safe in their community. 20% stated that they felt unsafe or very unsafe

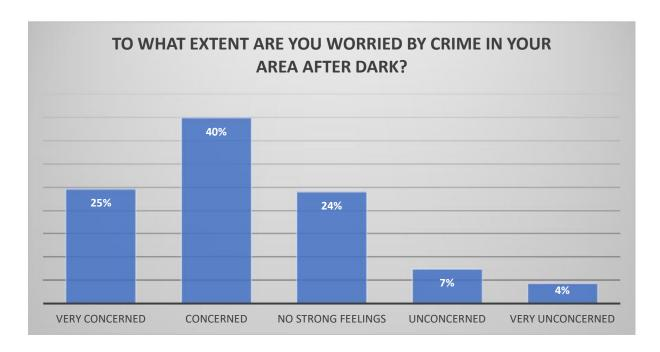


Fear of Crime

39% of respondents stated that they concerned or very concerned by crime in their area during the day



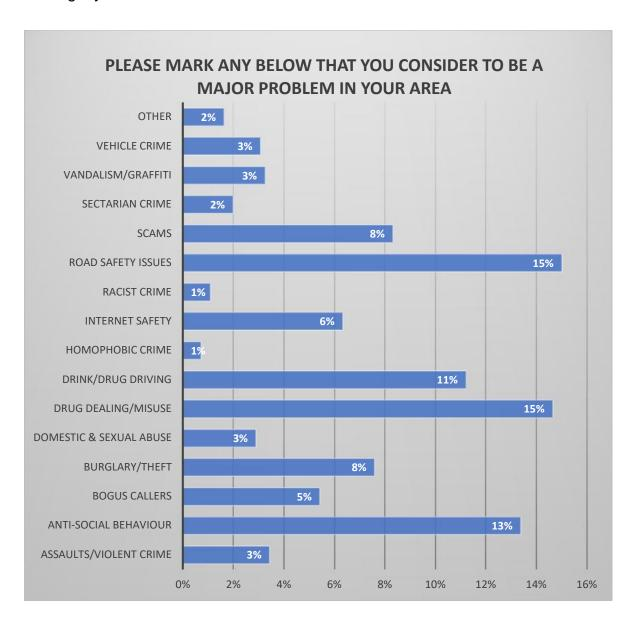
65% of respondents stated that they concerned or very concerned by crime in their area at night.



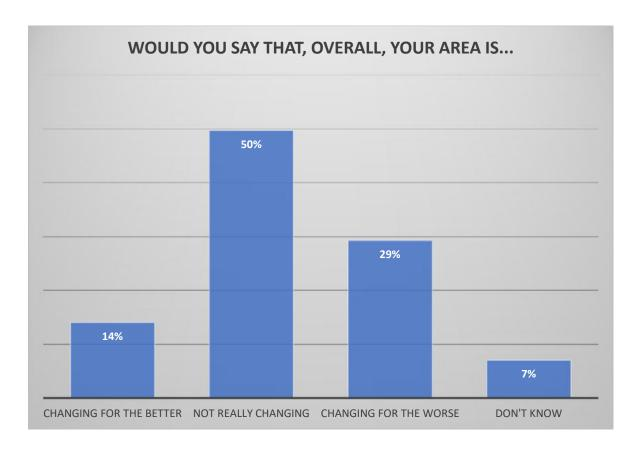
Perceptions of Crime

Respondents stated they considered the following to be major problems in their area.

Road Safety Issues
 Drug Dealing/Misuse
 Anti-social Behaviour
 Drink/Drug Driving
 Scams
 Burglary/Theft
 15%
 15%
 15%
 15%
 15%
 15%
 15%
 15%
 15%
 15%
 15%
 15%
 15%
 15%
 15%
 15%
 15%
 15%
 15%
 15%
 15%
 15%
 15%
 15%
 15%
 15%
 15%
 15%
 15%
 15%
 15%
 15%
 15%
 15%
 15%
 15%
 15%
 15%
 15%
 15%
 15%
 15%
 15%
 15%
 15%
 15%
 15%
 15%
 15%
 15%
 15%
 15%
 15%
 15%
 15%
 15%
 15%
 15%
 15%
 15%
 15%
 15%
 15%
 15%
 15%
 15%
 15%
 15%
 15%
 15%
 15%
 15%
 15%
 15%
 15%
 15%
 15%
 15%
 15%
 15%
 15%
 15%
 15%
 15%
 15%
 15%
 15%
 15%
 15%
 15%
 15%
 15%
 15%
 15%
 15%
 15%
 15%
 15%
 15%
 15%
 15%
 15%
 15%
 15%
 15%
 15%
 15%
 15%
 15%
 1



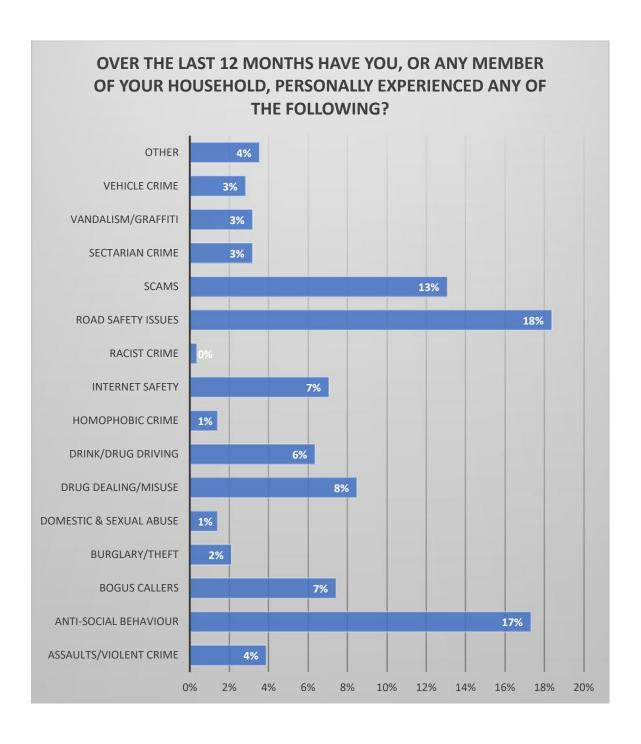
64% of respondents stated their area was changing for the better or not really changing. 29% stated that their area was changing for the worse



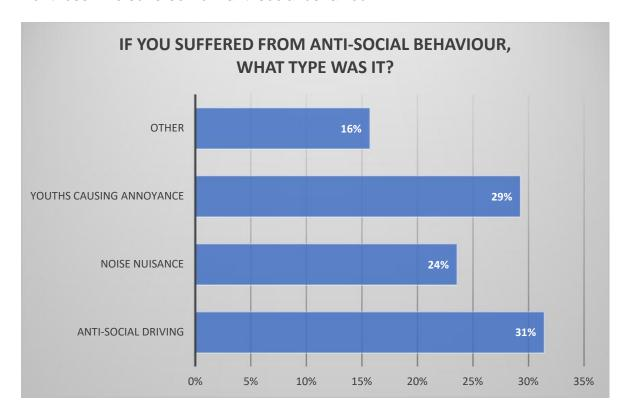
Experience of Crime

Respondents stated that, over the preceding 12 months, they or a member of their household personally experienced the following:

Road Safety Issues
 Anti-social Behaviour
 Scams
 18%
 17%
 3. Scams

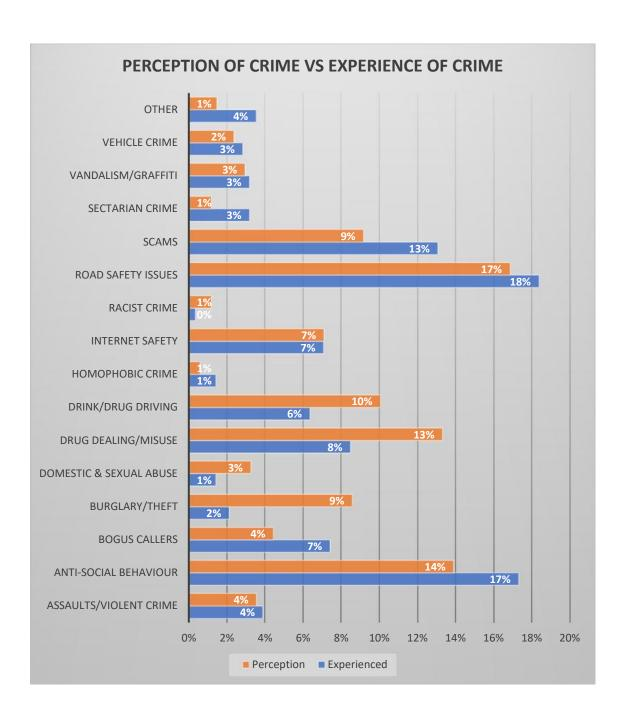


For those who suffered from anti-social behaviour:



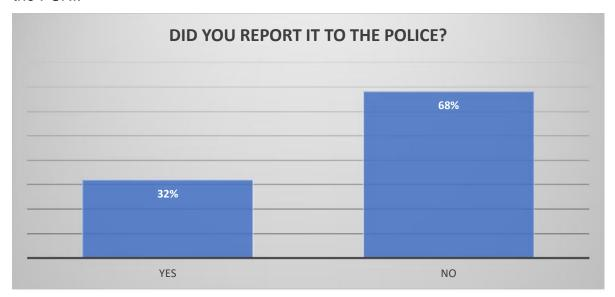
Comparing perception of crime and actual crime experienced we find the following:

- Perception of scams as a problem is low compared with actual experience.
- Drug related offences have a higher perception than experience.
- Burglary has a higher perception than experience.

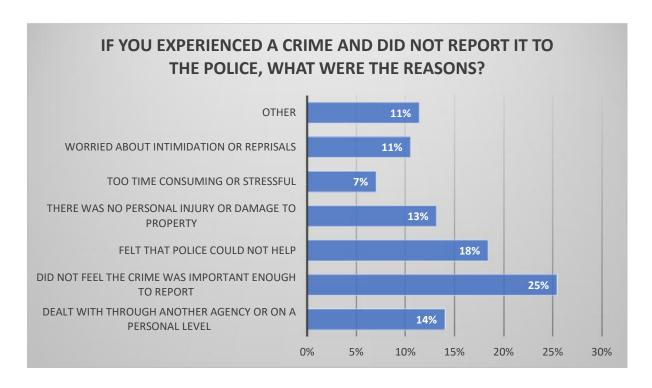


Reporting of Crime

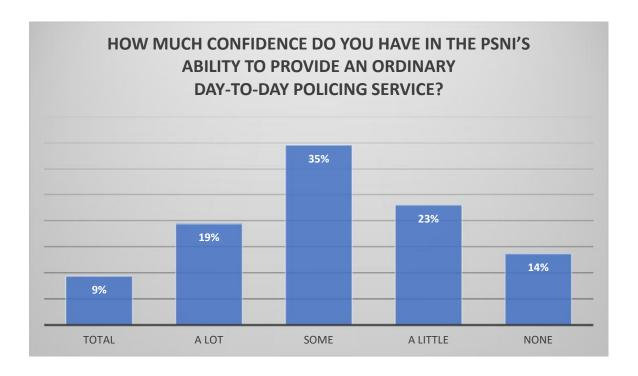
32% of those that experienced an incident/crime stated that they reported it to the PSNI.



For those that experienced an incident/crime and didn't report it, the two main reasons were that the respondent did not feel the incident/crime was important enough to report (25%), or that the respondent felt that the police could not help (18%).



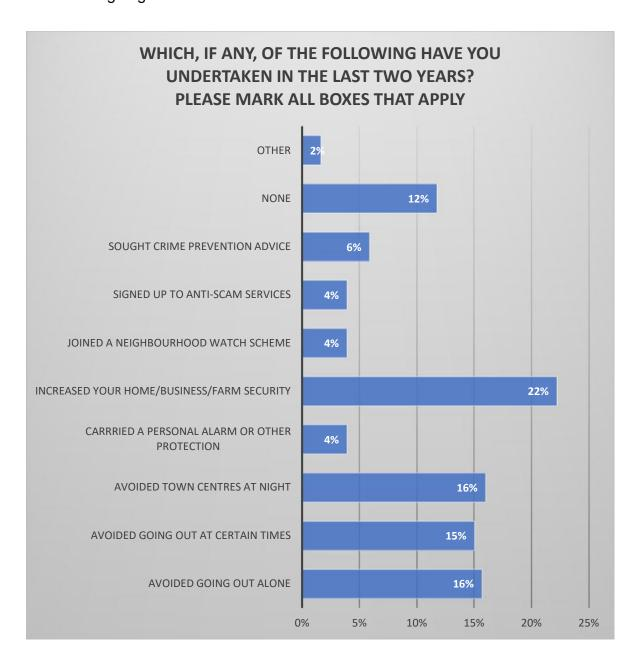
63% of respondents stated that they had some to total confidence in the PSNI's ability to provide an ordinary day to day policing service. 23% stated a little and 14% stated none.



Crime Prevention

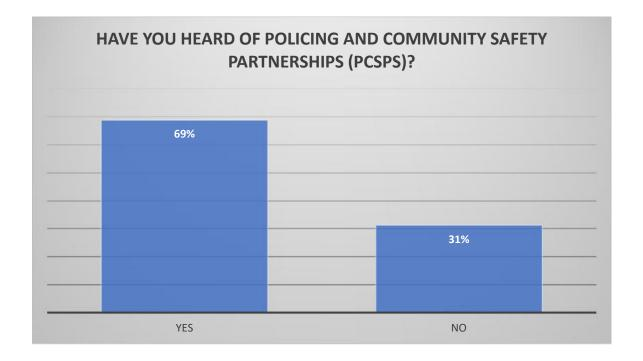
Respondents stated that they had taken the following crime prevention measures in the last 2 years

Increased home/farm/business security
 Avoided town centres at night
 Avoided going out alone
 Avoided going out at certain times

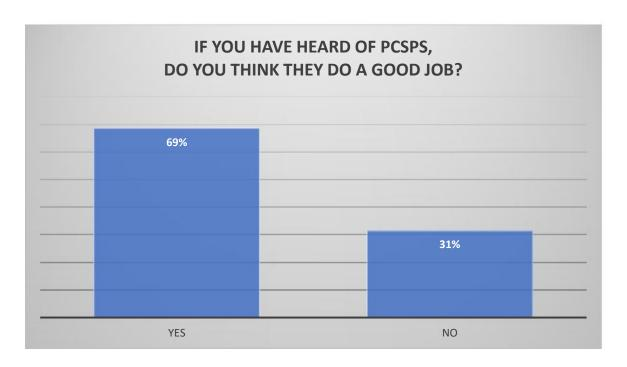


Awareness of PCSPs

69% of respondents stated they had heard of Policing & Community Safety Partnerships (PCSPs).



69% of respondents, who had heard of PCSPs, stated that they think PCSPs do a good job.



What would have biggest impact on reducing crime?

Respondents were asked the following: "Apart from increasing police numbers, what single step would have the biggest impact on reducing crime, antisocial behaviour, and the fear of crime in your area?"

The responses are listed below, as originally submitted.

More patrolling

Seeing crime being dealt with and not ignored

Parental responsibility

More visual police patrols, more engagement with officers in the community

Treating people equal

Not enough being done to bring these people to court, even when you have evidence on camera you are let down every time and so the person continues to do it

Deal with those that commit crime rather than ignore it

Report to the police

Police patrolling on foot speaking to local residents

Funding for anti-crime campaigns

More mobile patrols in unmarked cars in all areas

Dealing with speeding daytime Road racing at night in Upperlands

Dealing with road racers at nightime in and around Kilrea road

Cameras

Adults taking responsibility for themselves and their children

Visible police presence at certain times of evening, alternative activities for youth, more lighting in town...especially the car park at centra/home bargains

More interaction during daytime

Better lighting on streets

Get rid of 101 as I tried to use it to report a crime in progress once used it as was not sure if it was crime. So unimpressed. Someone tried to use to report car blocking my driveway, no help. Will never try again

Increased police numbers will be no use because they have to on the ground doing their job not driving around in cars .

More interaction with the people/groups involved

Better street lighting and routine visible police presence.

More speed cheking

Engagement with people

Speed humps

Visible patrolling on foot

Action taken when crime is reported

Improve Mental Health Awareness

Locals on the street

Tougher punishment

Having better lighting and cctv and zero tolerance for offenders

Clamp down on bad dry

Better Road lighting in rural areas

Get rid of Muslims and foriners

The police may b a lot more helpful if when violence is taking part as they watch if they actually took action instead of turning a blind eye constantly

More patrols in rural areas

Following up blatant anti social behaviour

Reporting it ,people being more security aware

speed checks in village (Castlecaulfield)

Road checks for speed and police on boat.

Be Vigilant at all times.

Direct action and stricter consequences

More police resources

Our area does not have any problems at the moment

Speed traps at weekends

Any one stealing caught on your land u should be aloud to cut there hands off

More interaction and support

Better laws to protect the innocent

Tougher sentences

Overt police patrolling

Awareness

Working in community

Been able to lift the phone and get through to your local station

A officer or 2 on the beat from time to time would help , its the answer , you can't police any area if you aren't in it ,

Big find

With reference to the drug abuse more. Plain. Clothing dealing is on the. Rise in. The area

Listening and responding appropriately

The polic not be so tolerant when youths cause damage by vandalism

Have an elected ombudsman and the power to immediately sack police and take them to court and have MI5 under the control of the ombudsman also

Education and information programmes to reduce hate crime

Speeding

More foot patrols!!

Equality of policing across different areas

Police actually dealing with it and young ones actually realising for every action theres a consequence no matter what race or religion they are

Slow signs/speed ramps

Agencies working together

Bigger penalties for law breakers.

People carrying Personal Alarms

Community police doing walkabouts and communicating with residents

Get the drugs out of my town

More patrols in area

Clamp down on drug and alcohol misuse

More emphasis put on penalties and punishments

Neighbourhood watch

More interesting things for our youth.

F someone reports a crime then we would love police to check, most people are afraid to report Better police engagement with the community. Psni have lost the faith of normal people during the pandemic for their heavy handed tactics.

POLICE CAR DRIVING AROUND

Beat officers including rural areas.

Arm citizens.

Arresting the drug dealers that the police already know about

Reopen local PSNI stations.my closest is approx 15 miles away

This question says it all you don't even want to know about increased police numbers. There also needs to be a broader view of crime to understand how we can address the causes of crime, eg how many you g people in the care system are criminalised by the time they are 18 - what responsibilities are the state taking to address this. We need to address crime at its root.

More cameras

More time needs to spent on drug dealing and drug dealers and drug misuse in the area

Accountability...proper punishment, real deterrents

I'm not sure what can be done, paramilitaries are still real in mid ulster and can seem to do what they want without fear

More of them being charged

Removing ant social people from area and removing drug dealers

Drug dealers know to the police being halted

More visible beat patrols around estates

Visible policing

Consequences for drug dealing offences ie. Passport removal immediate

Removing people from housing developments that bring violent behaviour who leave their neighbours scared

More police on the ground

More stop checks on drivers and speed traps

Visible police presence

Camera on main streets

CCTV, spot patrols, regeneration of derelict buildings/ areas.

Increased CCTV

Adequate punishment for those that commit the crime

The drug dealing is an absolute nightmare! It's happening in front of the polices eyes!!! I even seen it myself happening in front of police and when challenged about it they just shrug the shoulders

Larger presence in the area

Speed cameras

Policing the buses as I have seen drugs coming into the magherafelt & maghera aera from Belfast via Coleraine,

No other steps. Increasing police presence is the most needed action

Removing the drug den

More police patrolling around estates

Enforcement

Stop youths bloody speeding and doing powercircles on the bloody roads

More police presence & yes alot of this is to do with a lack of police numbers. Also more senior officers out on the streets meeting the public & seeing how hard foot officers r getting it. How can the police have such high numbers sitting at hospitals is there something more than can be done to free them up?

CCTV, speed boards in 30 zones

traffic calming measures......speed cameras

Knowledge

Thankfully it's quiet on our street and have had no problems

Street lights

In addition to this, more speed patrols on the Clady Road

Education via community groups.

More community group activity

More police out and about, frequent vehicle checks, more presence everywhere!!!!

Would love to see police being nice and get Training in disabilities and mental health

Reaching out to the nationalist community and installing more trust

More action against drugs

More needs to be done to tackle drug dealing. No sooner are the dealers arrested then they're back selling. Start drug and alcohol addiction classes in school, that's where it should start. We as a collective neighbourhood have reported drug dealing in our area on so many occasions and it's great to see some action taken but then they're out and the drugees are banging at all hours for their fix or ones who have beef with another are hollering and banging at all hours, kicking cars. And yes the police are involved because either the drug dealer has called them or one of us but we know it'll happen again. If we can't stop the dealers then starve their customer base with education from a young age. You go to schools to talk about road safety well drug/alcohol abuse needs to be on the table.

People in the community being more vigilant and parents actually giving a shit about where their kids are.

Cctv, patrols at 10pm onwards

More interaction with public in rural areas

Walk around patrols, harsher punishment for offenders

Police presence in rural areas as well as towns

An odd patrol wouldn't hurt or arriving on time

Better lighting

Speed monitoring

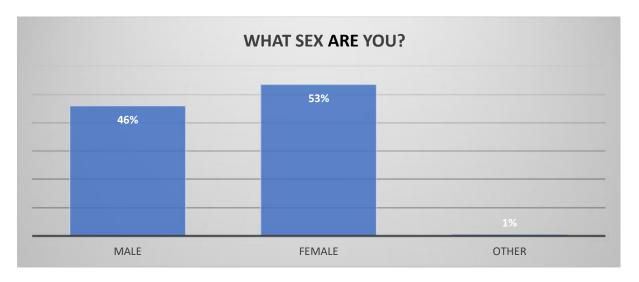
Reporting crime

Well that's easy. If I need to report a crime, why would I report this when I've seen in past exactly who you listen to. Numerous reports made regarding homophobic hate crime and what happens? I'm the one treated like the criminal. So honestly no faith at all in the police so I'll happily just get in with it. More problems than it's worth.

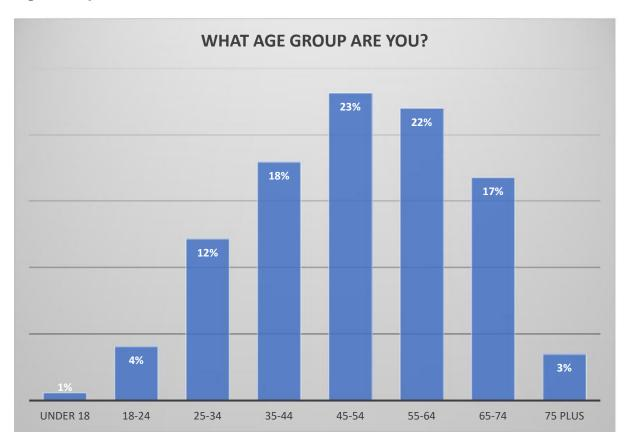
Demographics

Respondents to the PCSP survey stated the following

Sex



Age Group

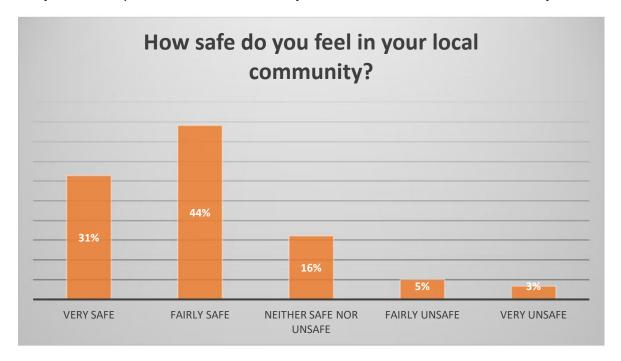


Youth Survey

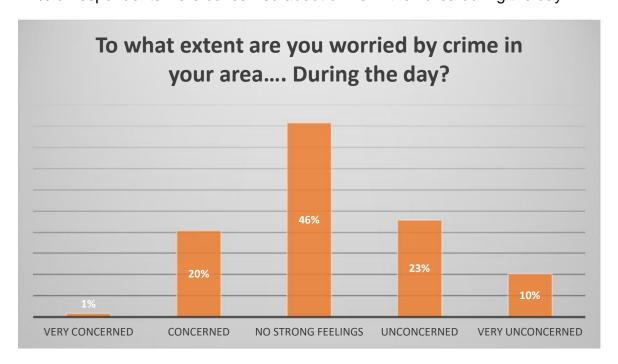
The EA Youth Service engaged with young people across the district to undertake a survey with 119 completing it.

Fear of Crime

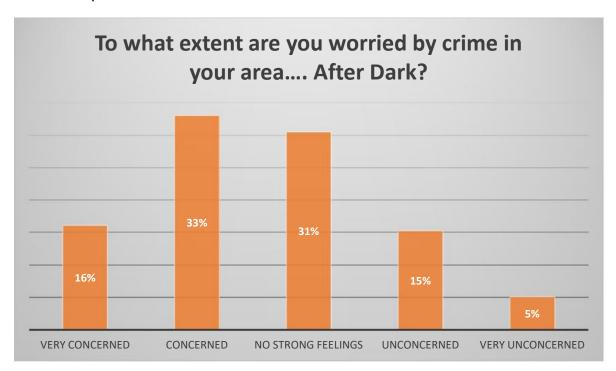
Only 8% of respondents stated that they felt unsafe in their local community.



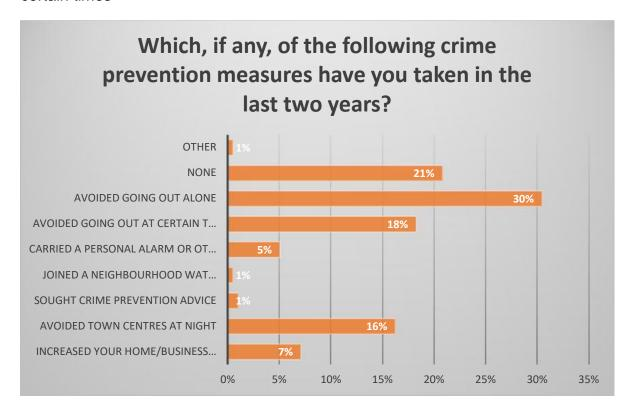
21% of respondents were concerned about crime in their area during the day



49% of respondents were concerned about crime in their area after dark



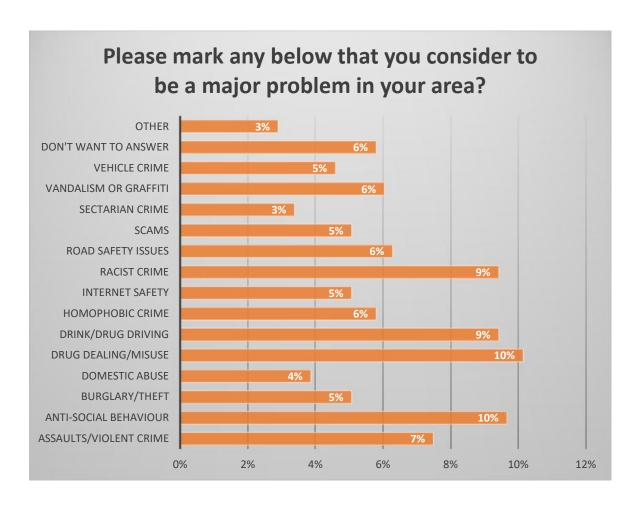
48% of respondents stated that they either avoid going out alone or going out at certain times



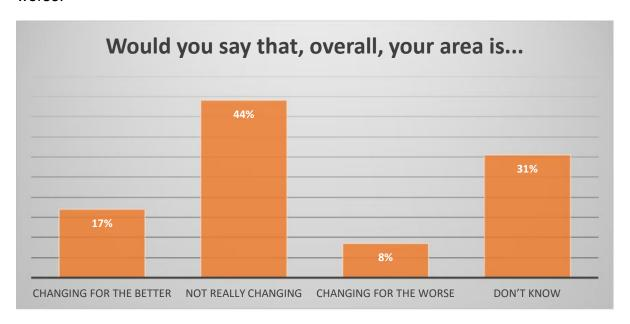
Experience of Crime

Respondents stated the following as the top 5 major problems in their area

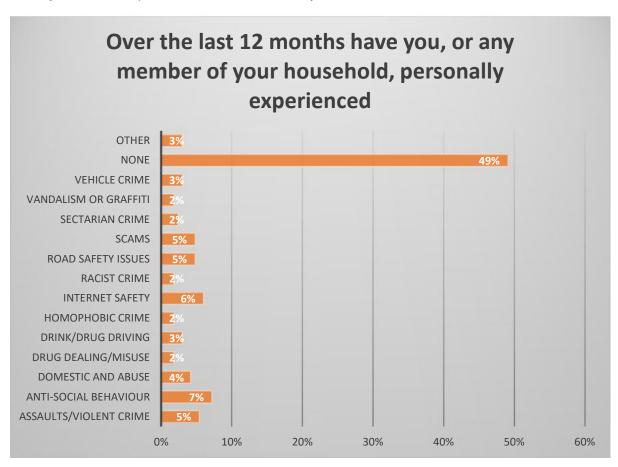
- 1. Drug Dealing/Misuse
- 2. Anti-social Behaviour
- 3. Drink/Drug Driving
- 4. Racist Behaviour
- 5. Assaults/Violent Crime



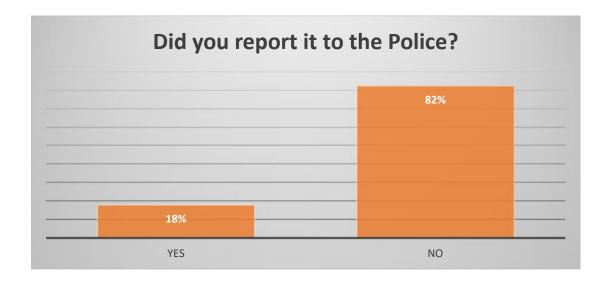
Only 8% stated that they thought that their local area was changing for the worse.

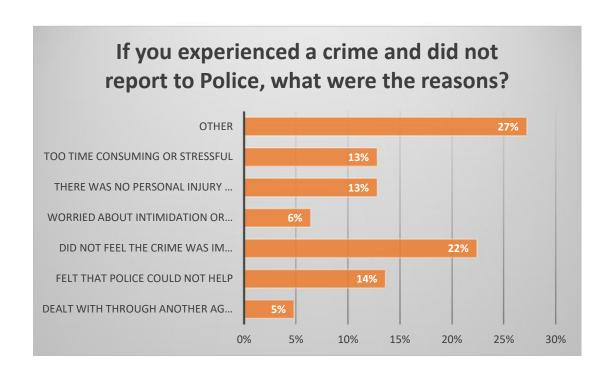


Nearly 50% of respondents stated that they never crime over the last 12 months.

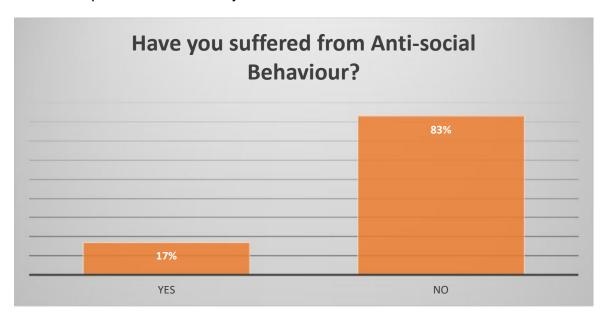


Reporting of Crime



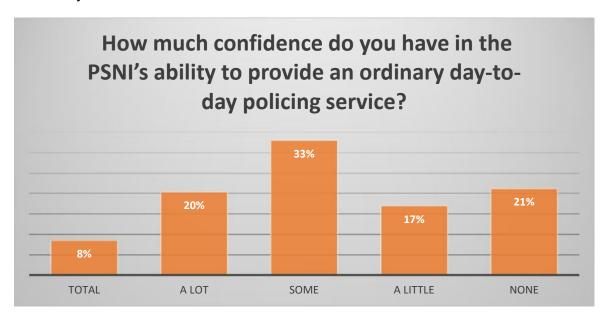


17% of respondents stated they had suffered from anti-social behaviour



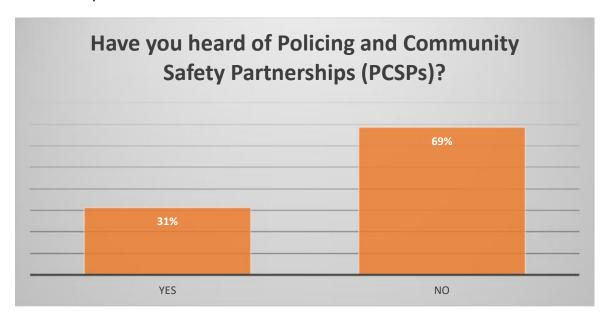
Confidence in Policing

78% of respondents stated they had total to a little confidence in the PSNI. 21% state they had none

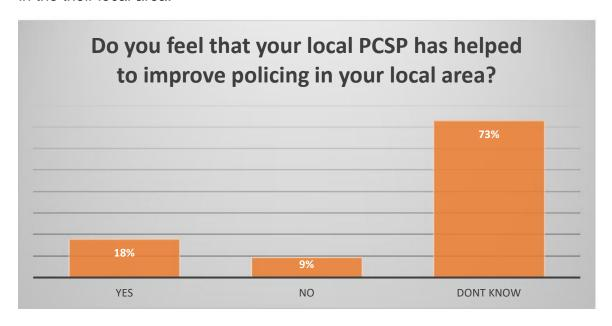


Awareness of PCSPs

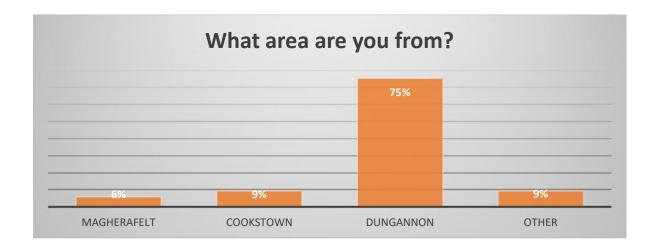
31% of respondents had heard of PCSPs

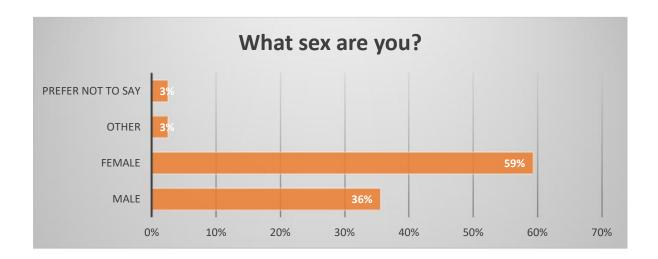


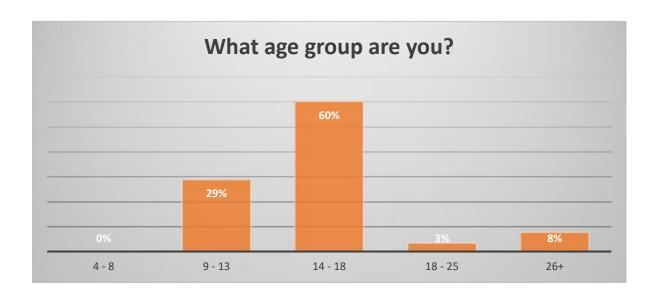
73% of respondents didn't know if their local PCSP had helped improved policing in the their local area.



Demographics







What would have biggest impact on reducing crime?

Respondents were asked the following: "Apart from increasing police numbers, what single step would have the biggest impact on reducing crime, antisocial behaviour, and the fear of crime in your area?"

The responses are listed below, as submitted.

Partnership work - pooling resources
More patrolling cars
·
Have more security
Educating young people about the consequences of their actions
Working with other agencies like schools
trying to help the young people doing the crimes
education people on what they are doing wrong
police more visable in areas
Education / awareness
police
Pollice
educating people
more inclusive youth programmes within the dungannon area (ie visiting schools)
more awareness/information about crimes happening
Encouraging CCTV for more businesses and homes
Education in schools - ensuring young people have choices apart from crime / gangs
More security in the area
Daily police car driving around Dungannon every hour
people stop being aggressive
Youth club
Awareness and checks
youthclub
more imformation
Somewhere for the young people to go
more police around
Cctv in operation to watch certain areas where anti social behaviour happens so they can be brought
to justice
Stiffer jail sentences
youth club
Youth service
youth club
youth club
youth club
more police

jail for all unwanted sexual interactions

Enforce safety measures

more police patrols

Nothing has really happened it's a fairly safe area

put cameras in our erea

security cameras and alarms

Checking if people have weapons

more CCTV cameras

more police going on patrol

Awareness

A lot of things would cause my area is small

More CCTV cameras

More CCTV cameras

Having more cctvs

Youth centres

It be talked about more around schools and town

More cameras in places where crimes are more likely to happen

Camera?

Community days such as people gathering for tea and for a chat

Make people more aware of local crime

Lights. Cameras. Neighbourhood sapport

More harsh punishments for serious crime and increasing drunk driving consequences

Agewell Survey

A Telephone Survey was undertaken by Agewell of it's members. 59 older people completed this survey.

Survey Results

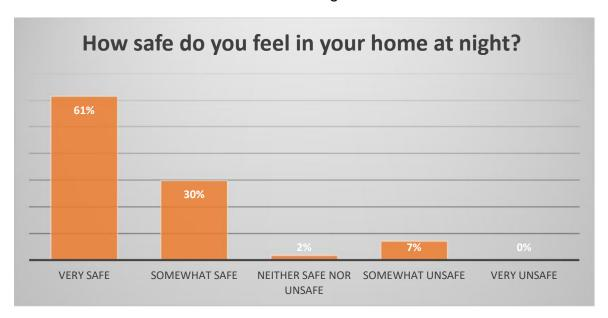
7% of respondents stated that they feel unsafe walking alone during the day. 25% never go out alone during the day



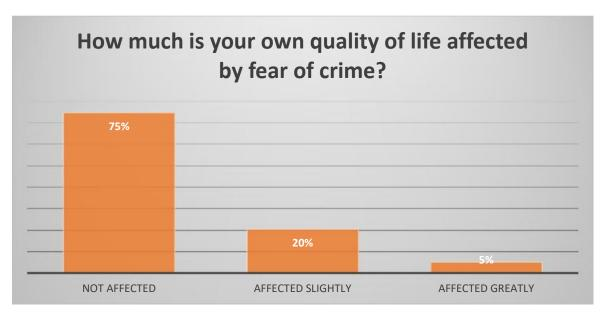
13% felt unsafe walking alone after dark. 61% never go out alone at night.



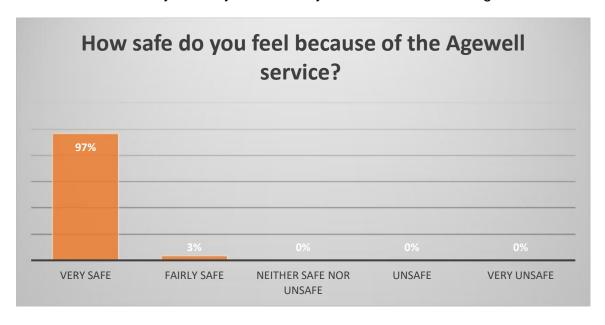
7% feel somewhat unsafe in their home at night.



25% stated their quality of life was affected by fear of crime.



100% stated that they felt very safe or fairly safe because of the Agewell service.



PCSP Strategic Plan 2022-25

The Joint Committee of the Dept of Justice and NI Policing Board agreed the strategic objectives for the PCSPs. These are listed below and will form the basis of the development of the PCSP Strategy and Action Plan.

The Joint Committee agreed three Strategic Priorities for PCSPs.

Strategic Priority 1 – To ensure effective delivery in response to local need, and improve the visibility and recognition of the work of the PCSP through effective consultation, communication and engagement

through:

- carrying out meaningful engagement in the district with the local community, relevant statutory partners / agencies, businesses and the community & voluntary sector in the development and implementation of PCSP Action Plans:
- ensuring ongoing two-way engagement in the district with the local community, relevant statutory partners / agencies, businesses and the community & voluntary sector to provide a problem-solving forum to identify effective solutions to local issues, ensuring sufficient flexibility to address issues as they emerge, and seeking relevant expertise from the designated organisations as appropriate;
- using a range of platforms, including multi-media, to communicate and promote the work of the PCSP; and
- increasing awareness of the work of the PCSP.

Strategic Priority 2 - To improve community safety by prioritising and addressing local community safety issues, tackling crime and anti-social behaviour

through

- utilising the partnership created by the statutory, elected and independent/ community membership of the PCSP to initiate and lead work to improve community safety and tackle ASB locally;
- working in partnership to develop outcome and locality focused interventions to address the most pressing crime types and behaviours impacting local community safety, as evidenced by local need, with appropriate targets and indicators so that impacts can be measured;
- drawing on best practice, promote early intervention and collaborating effectively to improve PCSP-supported projects and programmes that address the underlying causes of ASB, crime and the fear of crime in the community, including, where appropriate, a focus on changing behaviours;
- enhancing safety and feelings of safety, in particular for those who might be more vulnerable;
- engaging with partners in the district, to horizon scan in order to respond to and re-direct resources to respond to emerging local community safety issues;
- having cognisance of the Community Safety Framework in developing local plans, and providing a feedback loop to the Community Safety Board on local issues in order to inform community safety policy development – and vice versa; and
- providing comprehensive community input into decision making processes about tackling actual and perceived anti-social behaviour and giving feedback to the community on the effectiveness of interventions on meeting outcomes.

Strategic Priority 3 – To support confidence in policing, including through collaborative problem solving with communities

through

- ensuring local accountability through the Policing Committee's role in monitoring police performance;
- identifying priorities from the PCSP Plan for consideration in the development of the local Policing Plan which are consistent with the Northern Ireland Policing Plan;
- providing views to the District Commander through the Policing Committee and supporting the PSNI to engage with the community to identify and address local problems;
- delivering initiatives that link to identified local problems that impact confidence in policing;
- carrying out meaningful local events aimed at increasing PSNI engagement with local communities to build and strengthen public confidence in policing;
- delivering PCSP initiatives in the hardest to reach communities;
- providing a platform for the PCSP and PSNI to engage with young people, including on the themes of upholding the rule of law, and of ways of increasing confidence in policing; and
- building community confidence in the rule of law by helping mitigate the harm caused to people and communities by paramilitarism, criminality and organised crime consistent with wider Programme for Government objectives and through use of co-design principles, where appropriate.

Turning the Curve

When developing the 2023-24 action plan, the PCSP reviewed current projects to determine if they were effective and should be continued in the new action plan

	Project Name	Short Impact Synopsis	
SP1 Awarenwes	Awareness raising	Profile on social media has increased year to year. 39,588 reach in Q1 and Q2. 539% increase compared to Q1 and Q2 in previous year. Engagement including crime prevention stands and Clogher Show, Youth Events, Older Events etc.	C o n ti n u e
	Emergency Services Road Traffic Collision Reconstructions	The Fatal Road Traffic Collision Reconstructions demonstrated good impact with increase in knowledge and awareness of 100% of those attending the initiatives. Feedback from partner agencies very positive. 100% stated that it had improved their attitude to the emergency services.	Continue
	Crashed Car Simulator	The Crash Car Simulator demonstrated good impact with increase in awareness of 90% of those attending the initiative. The simulator will continue to be targeted at post primary schools	Continue
	SIDs	SIDs have been previously deployed and demonstrated that they reduce speed and are popular with the local community.	
Youth Diversion	Youth Engagement and Diversionary programmes at hotspot areas and times	The Youth Engagement initiatives previously demonstrated positive increases in awareness of the educational topics and also demonstrated a behaviour change in the participants. Three Yeps are currently operational across the district.	Continue

Alcohol Youth ASB Educational Engagement Programmes	Where is Your Child Tonight education programme and PR campaign Alcohol Awareness	Operates at peak times such as Halloween and Christmas. Uses bus, adshels and social media advertising. Campaigns well received. Incidents of underage drinking across Mid Ulster has reduced and there is no current need for this project.	C o n ti n u e S t o p
NTE Training	Training includes: Defib and First Aid Training Responsible Alcohol Trading programmes Drugs/Alcohol training programmes for staff in night-time economy	Previously 100% of those participating on the training courses stated they were relevant and well delivered. 100% stated courses met their objectives and helped them to practice responsible retailing in licensed premises.	C o n ti n u e
at .	Penalty Notice: Cost of Your Night Out Support Club Angels, Street Angels/Reaching Out groups that	Campaign well received. Feedback from PSNI that there was reduction in penalty notices given during advertising period This has restarted and PCSP will provide support when needed. Previous feedback from PSNI state that the Club	C o n ti n u e C o n ti
Safe Night Ou	provide assistance to those in the night-time economy.	Angels/Reaching Out Groups make a positive impact on the safety of the night time economy.	n u e
	TeenSafe Programme	This programme is aimed at teenagers and will involve them participating in six topical workshops delivered by partners ranging from internet safety to road safety. When delivered in previous years, they were very successful.	C o n ti n u e
Internet Safety	Internet Safety Programmes	The internet safety primary and post primary programmes are currently being rolled out. Previously 94% of participants found the programmes beneficial.	C o n ti n

			u
	Domestic Violence campaign	Behind Closed Doors campaign normally held at Christmas through bus/adshel and social media advertising.	e C o n ti n u
92 <u>1</u>	Positive Relationships Schools programme	This is a post primary school programme currently that operates in Q3 and Q4. Previously there was an average increase in awareness of topics was 66%.	e C o n ti n u
Domestic Violence	High risk victims security installations	This provides security equipment to enable high risk victims of domestic violence to remain in their homes and increase their feeling of safety. Feedback from PSNI very positive for this programme. They report that 100% of participants stated it had increased their feeling of safety.	e C o n ti n u e
	Hold community safety awareness raising events with the following target demographics, older people, people with disabilities. Also awareness raising events for rural crime and hate crime, and safety for females	Feedback from these events very positive and increases awareness.	C o n ti n u e
	Alcohol and Drugs Schools Project	Previous feedback from schools and pupils was very positive with over 65% of pupils increasing awareness.	C o n ti n u e
VP Initiatives	Agewell – Older Persons Security	This provides fitted security equipment to older people across the district. Crime prevention and awareness messages relevant to older people are distributed by Agewell directly to their members. 100% of older people who received this service stated that it had increased their feeling of safety	C o n ti n u e

ingagement	Police engagement with communities including children, youth, at risk and disadvantaged communities (activities such as, Bike Marking, Trailer Marking, PEPs, etc)	On average over 90% of participants stated the engagement event increased their confidence in policing, with over 90% stating that their awareness had been increased of the relevant topic.	C o n ti n u e
Comm & Police Engagement	Promote and sustain Neighbourhood Watch Schemes	Currently there are 32 schemes in Mid Ulster.	C o n ti n u e
Policing Committee	Fresh Start initiatives and Programme for Government key messages and campaigns	PCSP to integrate the message of increasing lawfulness through the work and engagement with the community. Project with 30 youth facilitated by EA Youth and PSNI completed with positive feedback.	C o n ti n u e
Awareness Raising	Awareness raising campaigns and engagements – rural crime, cyber crime, scams/bogus callers, fear of crime, road safety, Text Alert, BeeSafe, Participatory Budgeting, Safer U App, SIDs	PCSP to continue with awareness raising campaigns. Feedback from partners is positive and crime levels across all categories in the population has reduced.	C o n ti n u e

Action Plan

In December 2022 PCSP undertook an Assessment of Policing and Community Safety in the Mid Ulster District Council Area.

This exercise was undertaken to ensure that the priorities identified continue to reflect priority policing and community safety issues in the area and was informed by analysis of information provided by statutory partners, as well as the results of ongoing borough wide engagement and consultation on policing and community safety across the council area.

Cognisance was also taken of:

- The Programme for Government
- The most recent CJINI Inspection Reports
- The Northern Ireland Policing Plan
- Local Policing Plan
- Together Building a United Community
- Council's GR Plan
- Tackling Paramilitary Activity, Criminality, and Organised Crime Programme
- Community Planning

A Turning the Curve Exercise was undertaken in relation to the current PCSP Action Plan Indicators/themes to formulate the partnership's best thinking on projects and initiatives to contribute towards the overall outcome.

To deliver on the strategic objectives the PCSP has developed an action plan with three strands:

Strategic Priority 1 – To ensure effective delivery in response to local need, and improve the visibility and recognition of the work of the PCSP through effective consultation, communication and engagement

Strategic Priority 2 - To improve community safety by prioritising and addressing local community safety issues, tackling crime and anti-social behaviour

Strategic Priority 3 – To support confidence in policing, including through collaborative problem solving with communities

STRATEGIC PRIORITY – 1

To ensure effective delivery in response to local need, and improve the visibility and recognition of the work of the PCSP through effective consultation, communication and engagement

INDICATORS

% people who have heard of PCSPs

Theme Form and Successfully Deliver the Functions of the PCSP	Aims and short description	Key Activities	Start Date	Finish Date	Resource/ cost required	Performance measures	Reporting Quarter
PCSP Delivery	Support the PCSP to function effectively and deliver on the action plan aligned with the Community Plan and in line with OBA	PCSP private, public and thematic sub group meetings (ASB, Night Time Economy and Vulnerable Persons) Local and regional PCSP training and capacity building activities	Q1	Q4	£3620		
PCSP Awareness	Engage with local community, statutory groups and key stakeholders and	PCSP Communications Strategy in place including a social media presence	Q1	Q4	£3620	How much did we do # of social media posts # of PR campaigns/projects developed and launched # of PCSP posters/leaflets	Q2-4

	increasing PCSP awareness					distributed How well did we do it? #/% Increase in social media reach Is anyone better off #/% of people with an increased awareness of the PCSP and its work to address policing and community safety issues	Q4
PCSP Engagement	Engage with local community, statutory groups and key stakeholders and increasing PCSP awareness	Engagement events to provide opportunities for meaningful and two way engagement	Q1	Q4	£3620	How much did we do? # of public engagement & consultation events held How well did we do it? # of attendees/stakeholders at PCSP engagement and consultation events # and % of members of the public satisfied with PCSP engagement and consultation events Is anyone better off? #/% of attendees at consultation/engagement events with an increased knowledge of the work of the PCSP	Q2-Q4

	#/% of attendees at consultation/engagement events who feel that the PCSP is improving their area #/% of PCSP members who feel that they are more engaged with the community # and % of members of the public with increased knowledge of PCSP
--	--

STRATEGIC PRIORITY - 2

To improve community safety by prioritising and addressing local community safety issues, tackling crime and anti-social behaviour

INDICATOR -

Recorded incidents of ASB

Recorded incidents of crime related to NTE

Recorded crime against vulnerable groups

Theme Anti-Social Behaviour	Aims and short description	Key Activities	Start Date	Finish Date	Resource/ cost required	Performance measures	Reporti ng Quarter
Anti-Social Driving	Engage target groups to divert, deter and raise awareness re antisocial driving and	Emergency Services Road Traffic Collision Reconstructions	Q3	Q4	£13862	How much did we do? Number of events Number of SIDs deployed Number of participants in events	Q1-4
	road safety	Crashed Car Simulator	Q1	Q4		How well did we do it? #/% of participants assessed their participation as positive	Q1-4
		Speed Indicator Devices	Q1	Q4		# of weeks SIDs were deployed	Q1-4
						Is anyone better off? #/% of participants with increased knowledge and	Q3-4

						awareness of the impact of anti social driving (Reconstructions)	
						#/% of participants with improved attitude towards policing (Reconstructions)	Q3-4
						% participants more likely to engage with PSNI following reconstructions	Q3-4
						% reduction in speed recorded by SIDs	Q1-4
Youth Diversionary/ Engagement Programmes	Engage with, divert and deter young people from ASB in hotspot and target areas/times	Youth Engagement Initiatives - Youth Engagement and Diversionary programmes at hotspot areas and times	Q3	Q4	£25,708	How much did we do? Number of initiatives Number of participants in each initiative How well did we do it? #/% of participants completing each initiative #/% of participants assessed their participation as positive Is anyone better off? #/% of participants with increased knowledge and awareness of the impact of ASB #/% of participants initiative	Q3-4

						with improved attitude towards policing (when PSNI involved) % participants more likely to engage with PSNI following event	
Anti-Social Behaviour Educational Programmes	Raise awareness and educate re impact and consequences of ASB	"Where is Your Child" education programme and PR campaign – District wide video campaign ASB 'Who Do I Call' initiative- District wide campaign	Q3	Q4	£15,862	How much did we do? No of advertising sites No of posts/adverts No of leaflets distributed How well did we do it? Number of social media reach No of advertising sites within areas with high ASB Is anyone better off? ASB reduction in population during initiative	Q3-4

Theme Night Time Economy	Aims and short description	Key Activities	Start Date	Finish Date	Resource/ cost required	Performance measures	Report ing Quarte r
NTE Training	Deliver training to support Night Time Economy stakeholders and increase knowledge and understanding re trading responsibilities & NTE issues	Training includes: Defib and First Aid Training Responsible Alcohol Trading programmes Drugs/Alcohol training programmes for staff in night-time economy	Q3	Q4	£13,648	How much did we do? No of events No of participants at each event How well did we do it? #/% of participants completing each initiative #/% of participants in each initiative assessed their participation as positive Is anyone better off? #/% of participants in each initiative with increased awareness and knowledge #/% of participants in each initiative with improved attitudes towards policing (where relevant) % participants more likely to engage with PSNI following event % participants more likely to report crime following event.	Q4

Safe Night Out	Improve NTE	Penalty Notice: Cost	Q3	Q4	£15,862	How much did we do?	Q3-4
_	experience for all	of Your Night Out				No of advertising sites	
	through education	campaign				How well did we do it?	
	and multi-agency					No of advertising sites within	
	initiatives					NTE areas	
						Is anyone better off?	
						ASB reduction during	
						initiative	

Theme Vulnerable Persons	Aims and short description	Key Activities	Start Date	Finish Date	Resource/ cost required	Performance measures	Reporti ng Quarter
Internet Safety	Engage with and increase target audience's awareness and knowledge of how to stay safe online	Teen Safe programme Internet Safety Programmes	Q3	Q4	£15,862	How much did we do? Number of events Number of schools Number of participants in each initiative No of posts/adverts on social media How well did we do it? #/% of participants in each initiative assessed their participation as positive # Reach on social media Is anyone better off? #/% of participants in each initiative with increased awareness and knowledge of internet safety #/% of participants in each initiative with improved attitudes towards policing (where relevant) #/% of participants in initiative more confident in accessing support services (Internet Safety only)	Q4

Domestic Violence	Increase awareness and knowledge of domestic violence	Domestic Violence campaign	Q3	Q4	£24,862	How much did we do? No of advertising sites How well did we do it? No of advertising sites within high population areas Is anyone better off? Increase in reports in DV incidents/crimes during campaign	Q4
		Positive Relationships DV Schools programme	Q3	Q4		How much did we do? Number of participants in each initiative Number of schools delivered in How well did we do it? #/% of participants in each initiative assessed their participation as positive Is anyone better off? #/% of participants in each initiative with increased awareness and knowledge #/% of participants in initiative more confident in accessing support services	Q4

		High risk DV victims	Q1	Q4		How much did we do?	Q2-4
		security installations				# of referrals	
						# of home visits	
						# of homes in receipt of	
						equipment	
						# items of home security	
						measures provided	
						How well did we do it?	
						# and % of referrals satisfied	
						with the service	
						# and % of referrals feel that the service is useful	
						# and % of equipment	
						provided within 2 weeks of	
						referral	
						Is anyone better off?	
						# and % of referrals who feel	
						safer in their homes as a	
						result	
Vulnerable	Increase	Hold community	Q1	Q4	£26,145	How much did we do?	Q1-4
Persons	awareness and	safety awareness				No of events	
Initiatives	knowledge of	raising events with the				No schools	
	community safety	following target				Number of participants in	
	issues affecting	demographics, older				each initiative	
	vulnerable people	people, people with					
	and provide	disabilities. Also				How well did we do it?	
		awareness raising				#/% of participants	
		events for rural crime				completing each initiative	

ipport as entified	and hate crime. As well as safety for			#/% of participants in each initiative assessed their	
	females.			participation as positive	
	Alcohol and Drugs Schools Programme			Is anyone better off? #/% of participants in each initiative with increased awareness and knowledge #/% of participants in each initiative with improved attitudes towards policing (where relevant) % participants more likely to engage with PSNI following event % participants more likely to report crime following event. #/% of participants in initiative more confident in accessing support services	
	Ageing Well – Older Persons Security	Q1	Q4	How much did we do? # of referrals # of home visits # of homes in receipt of equipment # items of home security measures provided	Q2-4
				How well did we do it? # and % of referrals satisfied	

		Rapid Bins	Q1	Q4		with the service # and % of referrals feel that the service is useful Is anyone better off? #/% of participants with increased feeling of safety How much did we do? # of Rapid Bins # of campaigns promoting Rapid Bins How well did we do it? #/% of partners reporting satisfaction with Rapid Bins initiative Is anyone better off? # of drugs deposited in Rapid Bins	Q1-4
Crime Prevention Awareness Raising	Increase community knowledge of PCSP and awareness of activities and	Awareness raising campaigns and engagements – rural crime, cyber crime, scams/bogus callers, fear of crime, road	Q1	Q4	£26,862	How much did we do? Number of awareness raising campaigns No of events held No of members of the public attending	Q2-4

	preventative measures	safety, Text Alert, BeeSafe, Participatory Budgeting Schemes, Safer U App,			Number of text alert messages issued How well did we do it? #/% of participants who report their participation as positive/beneficial Is anyone better off? #/% participants improved their level of awareness of information, resources or support available in relation to topic #/% of participants with increased confidence in police % participants more likely to engage with PSNI following event % participants more likely to report crime following event.	
Support Hub	Support Hub	Facilitate Support Hub	Q1	Q4	How much did we do? # of Support Hub meetings # of referrals # referrals not accepted # of partners organisations on Hub # of support hub actions How well did we do it?	Q1-Q4

	% of partners attending meetings #/% of support hub actions completed
	Is anyone better off? #/% people helped by Hub who are discharged because their needs are met #/% of inidividuals who leave the Hub of their own volition or are removed due to lack of engagement

STRATEGIC PRIORITY - 3

To support confidence in policing, including through collaborative problem solving with communities

INDICATOR

% increase in community confidence in policing

% increase in the level of reporting to the police (NI Crime Survey)

% increase in the level of community and police engagement

% increase in people who felt that the local PCSP has helped to improve policing in their local area

Policing Committee and Confidence Building	Aims and short description	Key Activities	Start Date	Finish Date	Resource/ cost required	Performance measures	Reporting Quarter
Policing Committee Monitoring	Ensure Local accountability through monitoring police performance Ensure that policing delivery reflects the involvement, views and	Facilitate and hold Policing Committee private meetings, themed public meetings, and Local Policing Plan meetings	Q1	Q4	£9,862	How much did we do? Number of Policing Committee meetings No of members of public attending public meetings How well did we do it? #/% PCSP Members attending all meetings. #/% of members of public satisfied with public meetings Is anyone better off? #/% participants and PCSP members with improved	Q1-4

	priorities of local					awareness of local policing	
	communities					delivery.	
Community and Police Engagement	Support effective engagement with the police and local community Improve police service delivery in partnership with local communities	Police engagement with communities including children, youth, at risk and disadvantaged communities (activities such as, PEPS, Bike Marking, Trailer Marking, etc) Themed public meetings, consultative forums and local meetings Neighbourhood Watch	Q2	Q4	£16,862	How much did we do? Number of local meetings. Number of public themed meetings Number of engagement activities Number of NH Watch Schemes Number of members of the public attending How well did we do it? #/% of members of the public satisfied with meeting/event #/% of members of the NH Watch who feel satisfied with meetings/events Is anyone better off? #/% of participants with increased confidence in police % participants more likely to engage with PSNI following event % participants more likely to report crime following event.	Q2-4 Q4 Q2-4

						#/% of members of the NH Watch who feel supported to deliver their role. #/% of members of the NH Watch who feel their area feels safer because of the scheme.	Q4 Q4
Policing Committee Communication	Build community confidence in the rule of law and embed a culture of lawfulness	Engage with high risk youths to deter repeat behaviour and reoffending. PSNI YDO and EA Youth are partners.	Q2	Q4	£12,362	How much did we do? Number of participants in the initiative How well did we do it? #/% of participants in each initiative assessed their participation as positive Is anyone better off? #/% participants with increased awareness % participants with improved levels of awareness of support services #/% of participants with increased confidence in police % participants more likely to engage with PSNI following event % participants more likely to report crime following event.	Q4

Acronyms

DoJ Department of Justice

NIBP Northern Ireland Policing Board

FYTD Financial Year to Date

PFYTD Previous Financial Year to Date

NPT Neighbourhood Policing Team

LPT Local Policing Team

CPO Crime Prevention Officer

DST District Support Team

CID Criminal Investigation Department

ASB Anti-Social Behaviour

NTE Night Time Economy

VVC Vulnerable Victims of Crime

NIFRS Northern Ireland Fire & Rescue Service

RAPID Bins Remove All Prescription and Illegal Drugs

BAME Black, Asian and Minority Ethnic

TAIS Timorese Association Inclusive Support

CRN Community Resolution Notice

YDO Youth Development Officer

PPU Public Protection Unit

MARAC Multi-Agency Risk Assessment Conference

STEP South Tyrone Empowerment Project

DAERA Department of Agriculture, Environment and Rural Affairs

HMRC Her Majesty's Revenue & Customs

DVA Driver Vehicle Agency

DFI Department for Infrastructure

Minutes of the meeting of Mid Ulster Policing and Community Safety Partnership held on Wednesday 14 December 2022 in Council Chamber, Dungannon and via MS Teams at 2.30pm

Present: Councillor Dominic Molloy (Chair), Councillor Frances Burton,

Councillor Clement Cuthbertson, Councillor Cathal Mallaghan,

Councillor Robert Colvin, Councillor Christine McFlynn, Councillor John McNamee, Councillor Sean McPeake,

Sue Chada, Grace Meerbeek, Pearse McFlynn

Martin Corr (NIFRS), Sharon Crooks (NIHE), Sinead Dolan

(YJA), Michelle Grant (PBNI), Inspector Kyle Lucas (PSNI), Ryan

McGee (EA), Inspector Peter McNeill (PSNI)

Apologies: Alexandra Black (Vice Chair), Superintendent Stephen Murray

(PSNI), Chief Inspector Michael McDonald (PSNI), Julie

McKeown

In Attendance: Michael McCrory (PCSP Manager), Shauna McCloskey (PCSP

Officer), Annette McGahan (PCSP Officer), Martina McCullagh

(PCSP Assistant)

The Meeting commenced at 2.30pm

PCSP250/22 WELCOME

The Chair welcomed all to the meeting.

The Chair extended sincere condolences to Councillor Meta Graham, a past PCSP Member on the passing of her husband and also to Oliver Morgan, Good Relations Manager on the recent passing of his mother.

PCSP251/22 DECLARATION OF INTEREST

Members were reminded of their obligation in relation to declarations of interest.

PCSP252/22 MINUTES OF MID ULSTER POLICING & COMMUNITY SAFETY PARTNERSHIP MEETING HELD ON WEDNESDAY 7 SEPTEMBER 2022

The Minutes of Mid Ulster Policing and Community Safety Partnership meeting held on Wednesday 7 September 2022 were approved by Members.

Proposed by: Councillor Sean McPeake **Seconded by:** Councillor John McNamee

PCSP253/22 MATTERS ARISING – PCSP243/22 – PSNI Business Crime Presentation

The PCSP Manager advised that following the PSNI Business Crime Prevention presentation at the last PCSP meeting on the 7 September 2022, it was agreed that 3 events would be held across the District. The

first Business Event was held on the 22 November 2022 in The Terrance Hotel in Magherafelt. The uptake for the event was not great despite businesses being informed. Two further events will be arranged for Cookstown and Dungannon.

Councillor Burton referred to the Crime Awareness Business Events and asked if businesses in the Clogher Valley could be contacted and included in the event being held in Dungannon or alternatively a separate event arranged at a venue in Clogher Valley.

The PCSP Manager advised that both options will be considered and the most effective will be used.

PCSP254/22 PUBLIC SPACES CCTV REPORT

The Chair referred Members to the CCTV Report together with maps showing the location of all cameras across the District.

In response to a question from Councillor Cuthbertson regarding the number of cameras located at Park and Ride sites, the PCSP Manager advised that 3 cameras were installed at each of the 4 Park and Ride sites with funding provided by Dfl. There is one full pan tilt zoom camera which moves up and down and can zoom in and out, this is normally in a resting position and can cover most of the car park. The other 2 cameras are fixed on the entry and exit, if PSNI request information, footage can be provided which includes car number plate recognition.

In response to a question from Councillor Cuthbertson regarding funding from PSNI for CCTV cameras in Moy, Inspector McNeill advised that both their applications for funding have been declined on the grounds that CCTV does not fall within the funders remit. A further avenue of internal funding is being explored but due to current budget constraints it is unlikely to be successful, a definite outcome will be known within the next few weeks. The application is for £10,000.

The PCSP Manager advised that a communication has been received from the DoJ and NIPB stating that they would allow a small amount of funding in special circumstances to contribute to an overall CCTV Project in conjunction with PSNI funding, if their funding should materialise. This could be an option, but would require approval from funders.

Councillor Burton supported the installation of CCTV cameras in Moy. In response to a question from Councillor Burton regarding the level of CCTV coverage in Fivemiletown, the PCSP Manager advised that there are 2 cameras, 1 positioned on Edfield Way and 1 on Main Street, both are pan tilt and zoom. They record 24/7 and live monitored 32 hours per week on Thursday, Friday, Saturday and Sunday evenings and nights. These hours depend on Police recommendations and may be altered if need arises on another night. Additional hours have been banked with the monitoring company for this reason.

Councillor McFlynn supported the installation of cameras in Moy. Councillor McFlynn referred to the number of cameras in Magherafelt, a total of 7,

compared to 4 cameras currently in Cookstown and given the distance between one end of the town to the other, approx. 1.5 miles, asked if additional cameras could be considered for the junction at Union Street and Molesworth Street and also Chapel Street, Cookstown.

The PCSP Manager clarified that the number of cameras in place in all towns across the district originate from the legacy councils, which were integrated into one system. The CCTV System is Council owned, therefore, any application for additional cameras would have to be approved at Council level.

PCSP255/22 ACTION PLAN REVIEW

The PCSP Manager advised that a review of the Action Plan for 2022/2025 was carried out last year, and must be reviewed annually to determine what is missing, what may need to be amended or possibly something that is no longer needed within the Action Plan. The Action Plan document has been incorporated into a PowerPoint presentation for ease of reference and understanding.

The PCSP Manager advised that the Joint Committee (DoJ and NIPB) has agreed 3 Strategic Objections for PCSPs. Each objective will be taken individually, looking at the indicators they are measured against and the baselines. All current projects within the Action Plan will be reviewed to ensure there is still a need for them, or if they require amendment and if there are any new projects that could be incorporated into the Action Plan.

Strategic Objective 1 – To ensure effective delivery in response to local need, and improve the visibility and recognition of the work of the PCSP through effective consultation, communication and engagement;

Indicator - % people who have heard of PCSPs

The PCSP Manager advised that the last community survey conducted resulted in 69% of people who responded had heard of PCSP. The aim is to increase this in the next survey conducted.

Members were in agreement to continue with the current programme of work under Strategic Objective 1.

Strategic Priority 2 – To improve community safety by prioritising and addressing local community safety issues, tackling crime and anti-social behaviour;

Indicators – Recorded incidents of ASB; Recorded incidents of NTE; Recorded crime against vulnerable groups

Anti-Social Behaviour – anti-social driving; youth diversion & asb educational programmes

Anti-social driving

Members made the following comments / suggestions;

Pearse McFlynn suggested carrying out a piece of work to determine where anti-social behaviour is most prevalent, as it would appear from an onlookers point of view that there is not the same levels of people socialising in Cookstown giving rise to asb incidents.

The PCSP Manager advised that Cookstown had been the largest NTE and had the highest levels of violence outside of Belfast. Inspector Lucas carried out a piece of work in relation to anti-social behaviour hotspot statistics for presentation at the Night-Time Economy Sub Group meetings, which has shown that Cookstown now accounts for 5% of violent crime with Moy accounting for 19%. Police continue to provide statistics on hotspots at all Sub Group meetings.

The Chair stated that it is recognised that Cookstown is currently not the nightlife spot that it once was, Moy and Magherafelt have become more popular with revellers.

Councillor Burton suggested working closely with Youth Groups/Clubs and relevant agencies to develop and deliver a programme on safe driving, and specifically provide advice on how to drive safely during winter weather, as young drivers do not have the practical experience of how to handle a vehicle when driving in frost and snow.

Councillor Colvin was in agreement with Councillor Burton's suggestion regarding the delivery of a 'safe driving' programme to new drivers. He also raised concerns about the level of 'do-nuts' on our rural roads.

The Chair stated that 'do-nuts' are a serious problem on our roads, evidence gathering is very important and reporting any information to the Police. In an attempt to stop this type of activity ramps installed in private car parks have proven to be very successful.

Councillor Cuthbertson referred to submissions made to the Environment Committee in relation to incidents of drink driving allegations emanating from patrons of Gribben's Bar in Tullyallen.

Inspector McNeill advised that they have received complaints from surrounding neighbours of Gribben's Bar in relation to anti-social behaviour and young people drink/driving incidents. The Clogher Valley Neighbourhood Policing Team carry out patrols at the weekends and are liaising with the licensee and are currently looking at control measures to put in place.

Youth Diversion

Councillor Cuthbertson asked for an update on a group of young people who gather late at night in Northland Village, Dungannon causing annoyance to residents, and if they have been identified and could they be encouraged to participate in a youth diversionary programme.

Inspector McNeill advised that a site meeting took place on Monday 12 December 2022, where CCTV and lighting were ruled out as it is a residential area. It is hoped a dummy camera and 'talking sign' will be

installed in the area together with regular Police patrols to combat these issues.

The PCSP Manager advised that a discussion has taken place with Dungannon Youth Resource Centre outreach, with the hope that the young people will engage, currently awaiting an update from DRYC.

Night-Time Economy – alcohol youth engagement; nte training; safe night out

Alcohol Youth Engagement

The PCSP Manager advised that the Alcohol Youth Engagement Programme has not operated this year due to the reduction in underage drinking.

Inspector Lucas advised that underage drinking is currently not a major issue.

Members agreed that the Alcohol Youth Engagement Programme could be removed from the Action Plan.

The PCSP Manager advised that 'vaping' is an issue at the moment, adults are purchasing for underage users. Start360 and Cancer Focus are working with participants of the Youth Engagement Programme in Dungannon.

Inspector McNeill advised that a number of retailers are currently being checked in relation to selling vaping products to underage youths. Environmental Health, MUDC are also involved in retailer checks.

NTE Training

Night Time Economy Training including Defib and First Aid Training, Responsible Alcohol Trading Programmes and Drugs and Alcohol Programmes to remain.

Safe Night Out

Penalty Notice; Cost of your Night Out advertising campaign to remain.

Vulnerable Victims of Crime - Internet Safety; Domestic Violence; Vulnerable Persons Victims

TeenSafe Programme

This programmes is aimed at teenagers and will involve them participating in six topical workshops delivered by partners ranging from internet safety to road safety and is due to be delivered in January 2023.

Internet Safety Programme

The Internet Safety Primary and Post Primary Programmes are currently being rolled out.

Ryan McGee suggested engaging with 'Youth Work Alliance' who provide support to groups through a number of services including peer group

meetings, individual and organisational mentoring and advice. They could deliver sessions on 'digital resilience and 'on-line gambling'.

The PCSP Manager advised that the Action Plan could be expanded to include 'gambling and risky on-line behaviour'.

Domestic Violence campaign

The 'Behind Closed Doors' campaign is run over the Christmas period through bus/adshel and social media advertising.

Positive Relationships Schools Programme

This is a Post Primary school programme and is currently being rolled out.

High risk victim security installations

This programmes provides security equipment to enable high risk victims of domestic violence to remain in their homes and increase their feeling of safety. There has been 14 referrals from the CPO in the year to date, these referrals are forwarded to Agewell who in turn fit the security equipment.

Councillor Burton suggested arranging a 'Domestic Violence' event in Clogher Valley area in the New Year.

Older Persons Events

Older Persons Events will commence in January 2023.

Alcohol and Drugs Schools Project

Alcohol and Drugs Schools Projects operates in Quarter 3 and Quarter 4.

Agewell – Older Persons Security

This project provides fitted security equipment to older people across the district. Crime prevention and awareness messages relevant to older people are distributed by Agewell directly to their members.

Hate Crime

A brief discussion took place regarding 'Hate Crime', the PCSP Manager will follow up on this issue.

In response to a question from Grace Meerbeek in relation to concerns about Romanians working at car wash businesses having been trafficked, the Chair advised the member to contact Police directly and report their concerns.

Rapid Bins

Rapid Bins to be included in the Action Plan.

Crime Prevention Awareness Raising

Crime Prevention Awareness Raising consists of awareness raising campaigns and engagements – rural crime, cyber-crime, scams/bogus callers, fear of crime, road safety, text alert, BeeSafe, participatory budgeting, SaferU App and SIDs.

Strategic Priority 3 – to support confidence in policing, including through collaborative problem solving with communities;

Indicators -

- % increase in community confidence in policing
- % increase in the level of reporting to the police (NI Crime Survey)
- % increase in the level of community and police engagement
- % increase in people who felt that the local PCSP has helped to improve policing in their local area

Community & Policing Engagement

Police engagement with communities including children, youth at risk and disadvantaged communities, through Bike Marking, Trailer Marking, PEPs, YEPs etc. These events take place throughout the year to help community engagement with Police.

Promote and sustain Neighbourhood Watch Schemes

There are currently 36 Neighbourhood Watch Schemes across Mid Ulster District, 9 of which require re-accreditation.

Policing Committee Communication

The aim is to build community confidence in the rule of law and embed a culture of lawfulness. Engagement with high risk youths to deter repeat behaviour and reoffending. PSNI and EA Youth Service are partners.

PCSP256/22 ANY OTHER BUSINESS

No other business.

PCSP257/22 DATE OF NEXT MEETING

The next PCSP meeting will take place on Wednesday 8 March 2023 in Council Chamber, Dungannon at 2.30pm and via MS Teams.

The Chair thanked everyone for attending today's meeting and wished everyone a very Happy Christmas and a Peaceful New Year.

The meeting ended at 4.00pm.